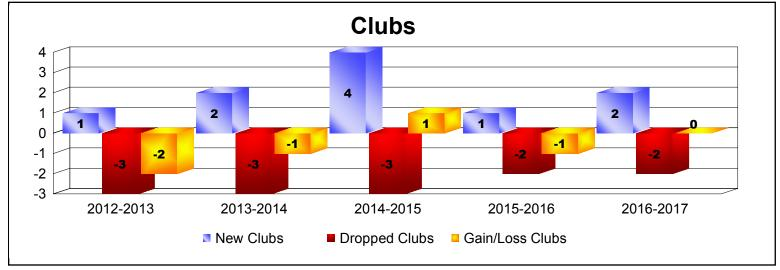
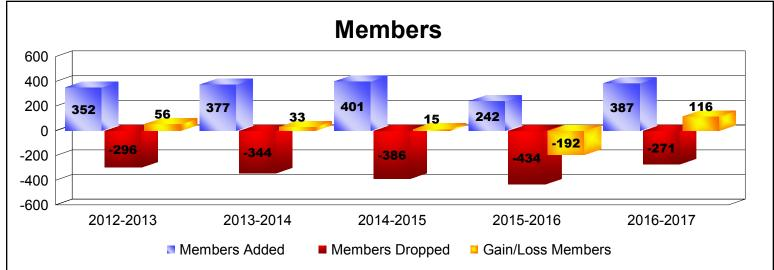
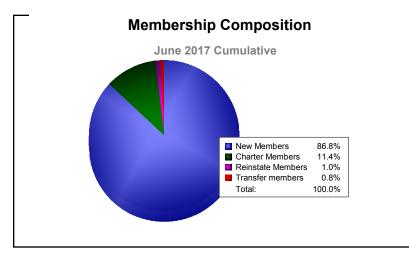
District LC 8

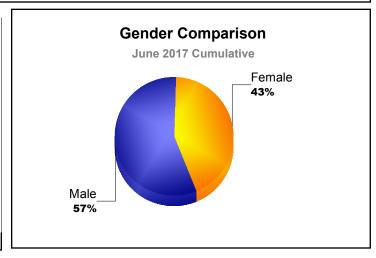
As of June 2017 Cumulative

Year	New Clubs	Dropped Clubs	Gain/ Loss Clubs	New Members	Charter Members	Reinstate Members	Transfer Members	Total Member Added	Total Members Dropped	Gain/ Loss Members
2012-2013	1	-3	-2	302	25	18	7	352	-296	56
2013-2014	2	-3	-1	286	52	23	16	377	-344	33
2014-2015	4	-3	1	260	119	13	9	401	-386	15
2015-2016	1	-2	-1	204	27	7	4	242	-434	-192
2016-2017	2	-2	0	336	44	4	3	387	-271	116
Average	2	-3	-1	278	53	13	8	352	-346	6









MBR0065 Page 1 of 1 7/21/2017 12:49:08PM